

Swim Jet Installation Instructions

Congratulations on the purchase of your new Balboa Water Group Swim Jet.

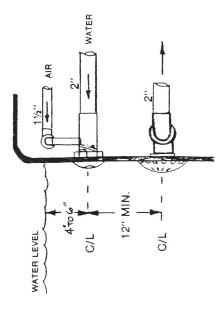
The Swim Jet provides you with a unit that will stimulate exercising, which functions well when properly installed. The purpose of the Swim Jet is to provide exercise in a small body of water.

The pool or spa should be a minimum of nine feet (9') long and four feet (4') wide to provide a sufficient area for swimming. It will take a few trips in the water before you become adept at staying in the main stream of the jets and pacing yourself for the best exercise. The ideal position is approximately three feet (3') away and directly in front of the jets.

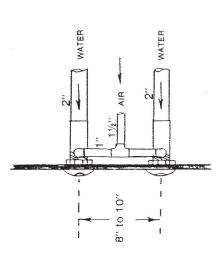
There are many ways you can exercise using your Swim Jet: on your back for the back stroke, the side stroke, and if your pool is shallow, you can even try walking or running.

Don't be too anxious. Take your time to improve your swimming and the length of time you work out.

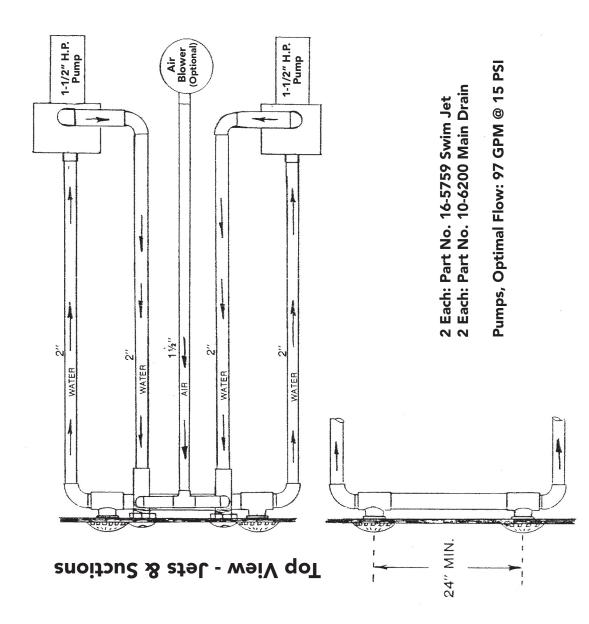
Swim Jet Schematic -- Installation Instructions



Side View - Jet & Suction



Top View - Jets



Top View - Suctions

